

# Cargo iQ Basics

March 2022



More than

950



locations

in 190 countries

12 million



shipments
airport-to-airport

4 million



shipments
door-to-door

More than

100,000



lanes worldwide



32



**Airlines** 

**13** 



IT & other

8



**Forwarders** 

8



companies

# CARCO Visibly better



# Cargo iQ Milestones



...............................

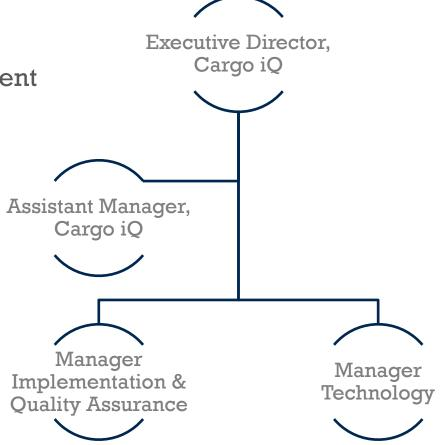
# Management Team Setup

Membership Development, Finance, External Representation, Strategy Development

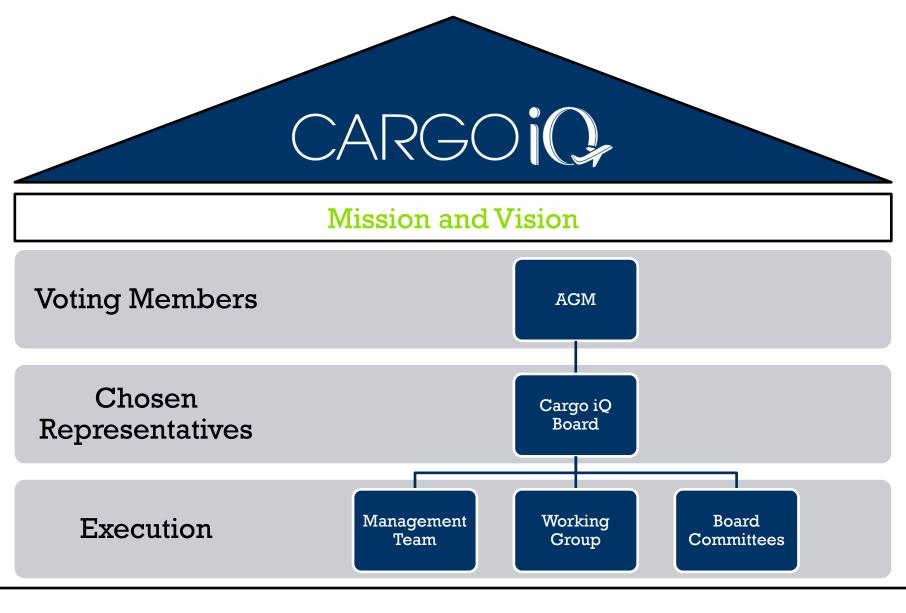
Reporting & Smart Data, Finance

Implementation and Quality Assurance

Technology and Data







A Drive for Quality, Collaboration, Reliability, Trust & Innovation

# The Cargo iQ Board

## Composition

- 6 Forwarders
- 6 Carriers
- 1 Industry Associate (GHA, IT or RFS)

- Each member chosen as a person and as a company.
- Board members are appointed for 2 years, every year half the board is re-elected.

### **Board Members**

Henrik Ambak - Chair, Emirates SkyCargo Kerstin Straus - Vice Chair, Kuehne + Nagel

Jens Appel, Lufthansa Cargo
George Efkolidis, IAG
Gerald Suckling, Qatar Airways
Frosti Lau, Cathay Pacific
RJ Pegels, KLM Cargo
Bjoern Eckbauer, Schenker A.G
Peter Baumgartner, CEVA
Arlet Gamboa, DHL GF
Uwe Glaser, Cargomind
Clark Fritzsch, Hellmann
Hendrik Leyssens, Swissport



# Plan · Deliver · Learn | Together



# Plan • Deliver • Learn Together Product Dimension Master Operating Plan Shipment Routemaps Live Progress Transparency Up-dated Planning Transparency Shipment & Process Analysis Community Benchmarks Reports and Information Training Working Groups Data Sharing

Standards Setting
Certified membership

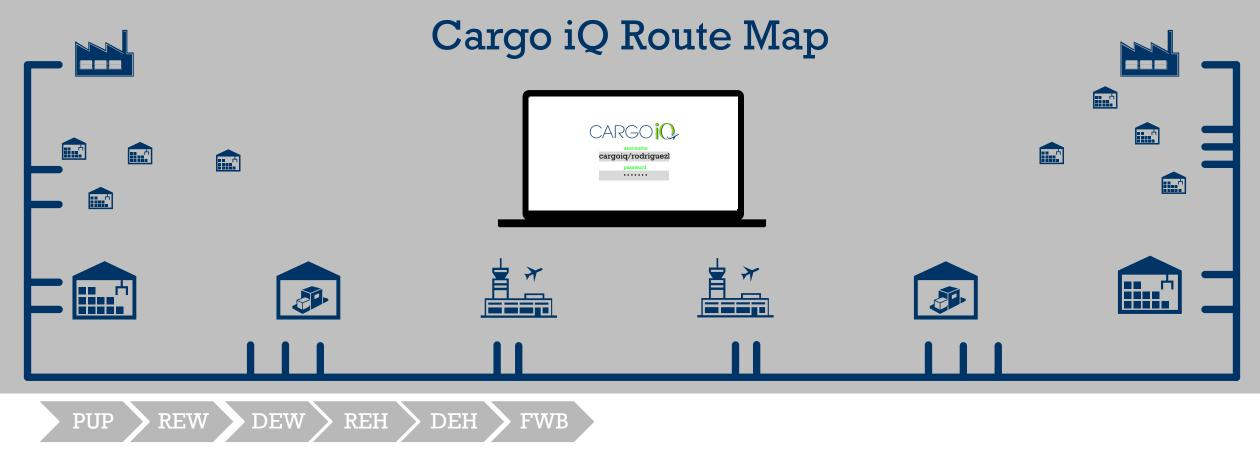


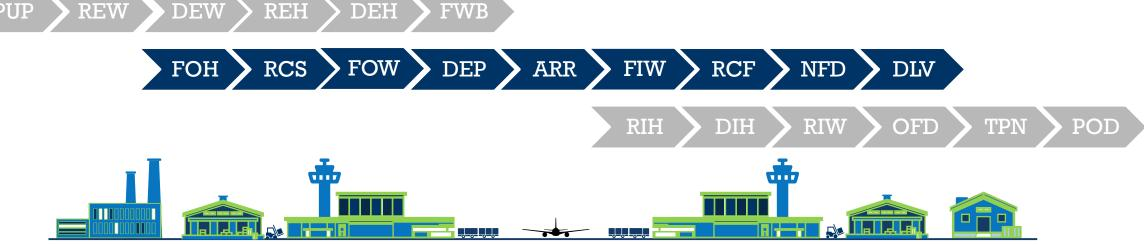
# Master Operating Plan (MOP)

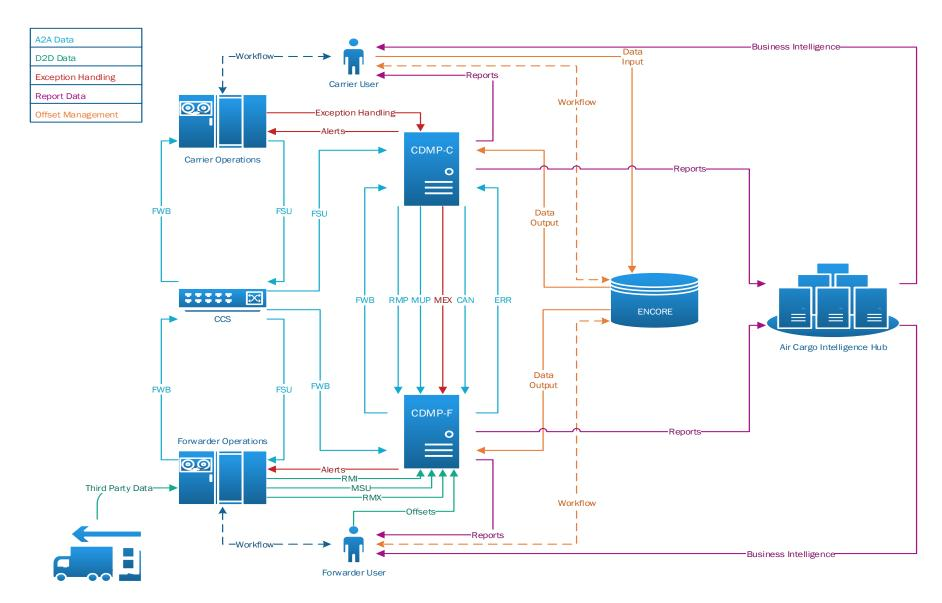


Cargo iQ has developed a Master Operating Plan (MOP) which describes the movement of a shipment and information from shipper to consignee in 19 key steps.













#### Lane view for airline DEMO

Export Country		L
ALL	•	
Export Station		
ALL	•	
Import Country		
Information redacted	•	
Import Station		
ALL	•	
End-Month		
2018-05	•	
# Months		
5	•	
Forwarder		
ALL	•	
j in		

	Actual Period		Trend PP		Trend PY	
FWB	80,754	56.92%	3%	<b>A</b>	-1%	•
LAT	114,442	80.67%	2%	<b>A</b>	9%	<b>A</b>
RCS	112,342	79.19%	2%	<b>A</b>	13%	<b>A</b>
DEP	132,870	93.66%	1%	<b>A</b>	2%	<b>A</b>
ARR	116,371	82.03%	5%	<b>A</b>	0%	4
RCF	94,468	66.59%	3%	<b>A</b>	-8%	•
AWR	0	0.00%	0%	4	0%	4
NFD	85,120	60.00%	3%	<b>A</b>	-6%	•
WD	132,745	93.58%	-2%	•	-2%	•
LV	133,310	93.98%	0%	4	7%	<b>A</b>
Veight	47,568,798		-5%	•	286%	<b>A</b>
#]Shipments	141,863		-6%	•	385%	<b>A</b>

Relative Process Performance

LAT-NFD

FOH-RCS

DEP-ARR

ARR-NFD

NFD-DLV

20-

10-

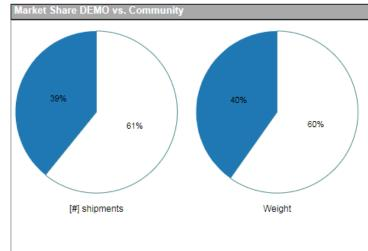
-10-

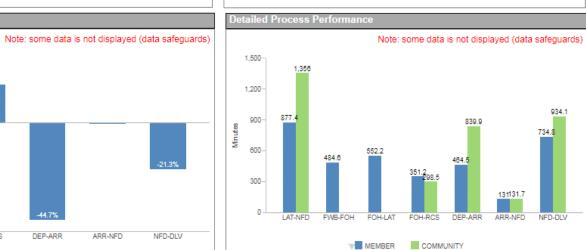
-20-

-30-

-40-

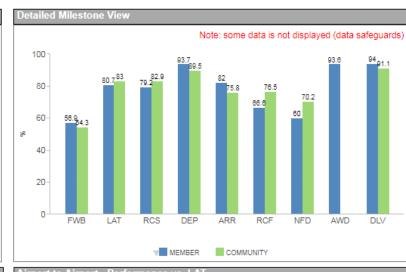
-50

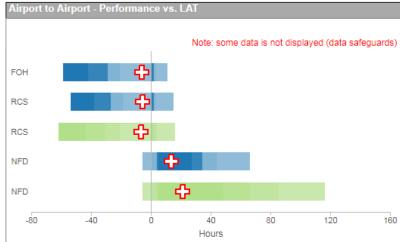




934.1

734.8





# Cargo iQ Delivers





Our Master Operating Plan is the adopted industry standard for processes from shipper to consignee.

**STANDARDS** 



Our external, independent auditors guarantee our members are dedicated to true, transparent quality.

CERTIFICATION



Single best source for performance data in our industry. Over 110 million lines of data per year.

**INFORMATION** 



Performance and planning data: improve processes, by station, milestone or partner.

**PROCESS** 



Compare your performance to the overall industry on various KPI's, every month.

**BENCHMARKING** 



60 plus members, including airlines, forwarders, GHAs, and IT companies, collaborate globally.

COMMUNITY



# **Membership Categories**

Member category	Who does it apply to?	Size	Size determinant (MAWBs/shipments per year)	Annual Fee	Voting rights & certification
Full member	Founding airlines and forwarders	S M L	>= 0 MAWBS > 25,000 MAWBs > 150,000 MAWBs	CHF 6,000 CHF 10,000 CHF 20,000	Yes
Full member	Airlines and forwarders	S M L	> 150,000 MAWBS >= 0 MAWBS > 25,000 MAWBs > 150,000 MAWBs	CHF 20,000 CHF 7,500 CHF 12,500 CHF 25,000	Yes
Full member	CDMP IT providers	S M L	>= 0 MAWBS > 500,000 MAWBs > 1,000,000 MAWBs	CHF 7,500 CHF 10,000 CHF 20,000	Yes
Full member	Industry Associates (GHAs, road feeders)	S M L	>= 0 shipments > 500,000 shipments > 1,000,000 shipments	CHF 7,500 CHF 12,500 CHF 25,000	Yes
Associate Member	Airlines, forwarders, IT providers, GHA, RFS		Any	CHF 10,000	No
Strategic Associate	Any other industry participant		Any	CHF 5,000 + cost of reporting	No
SME direct	Small & medium Forwarders / Carriers		< 30,000 MAWBs	CHF 500 to CHF 5.000	Possible
SME indirect	Forwarderw / Carriers via an Intermediary		Any	CHF 0,20 transactional costs per AWB	No

# **Contact Information**

Lothar Moehle Executive Director

Phone +49 176 803 95 325

E-mail moehlel@iata.org

Laura Rodríguez Manager Implementation & Quality Assurance

Phone +41 22 770 26 42

E-mail rodriguezl@iata.org

Chris Davies
Technology & Product Manager

Phone +41 22 770 20 21

E-mail daviesc@iata.org

Megha Palkar Assistant Manager

Phone +41 22 770 20 80

E-mail palkarm@iata.org

